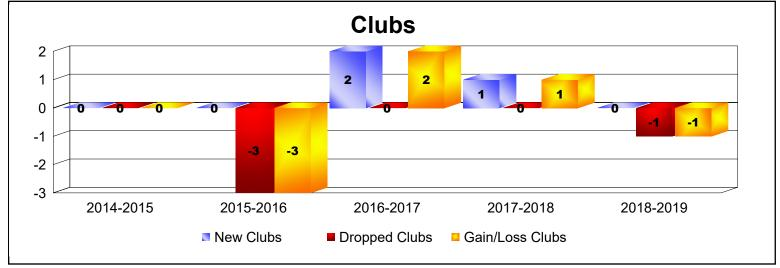
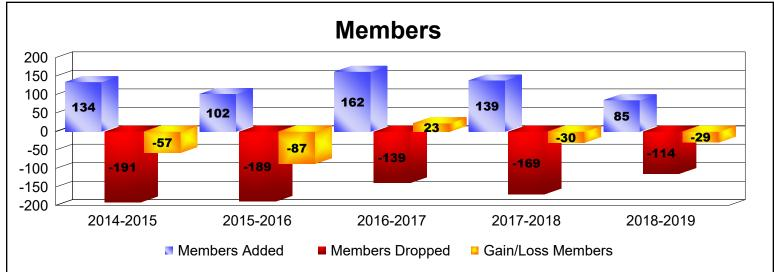
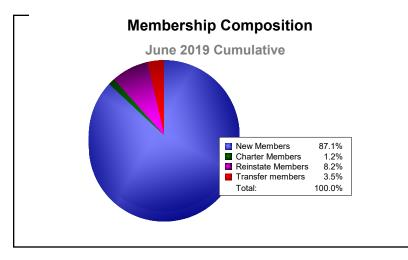
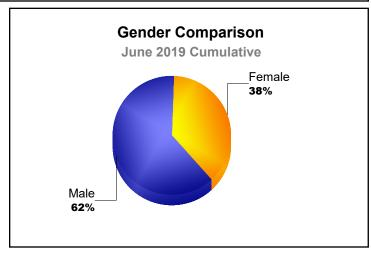
District 44 N As of June 2019 Cumulative

Year	New Clubs	Dropped Clubs	Gain/ Loss Clubs	New Members	Charter Members	Reinstate Members	Transfer Members	Total Member Added	Total Members Dropped	Gain/ Loss Members
2014-2015	0	0	0	123	0	4	7	134	-191	-57
2015-2016	0	-3	-3	91	0	4	7	102	-189	-87
2016-2017	2	0	2	109	43	6	4	162	-139	23
2017-2018	1	0	1	109	21	1	8	139	-169	-30
2018-2019	0	-1	-1	74	1	7	3	85	-114	-29
Average	1	-1	0	101	13	4	6	124	-160	-36









MBR0065 Page 1 of 1 10/23/2019 1:29:18PM